

About the effectiveness of the activity Ugra Entrepreneurship Support Fund "My Business" in 2020 year



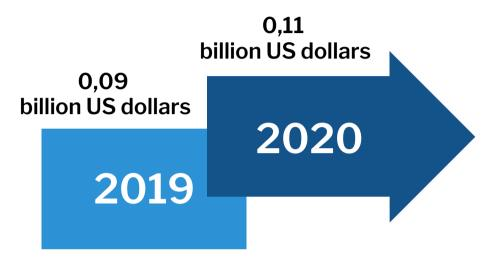
### Non-primary non-energy exports of Ugra

The volume of exports of Ugra SMEs in 2020 amounted to 0,018 billion US dollars

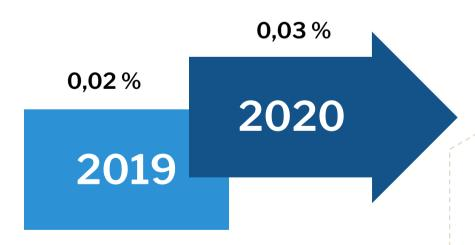
Growth of the number of SME exporters by 2,6 times

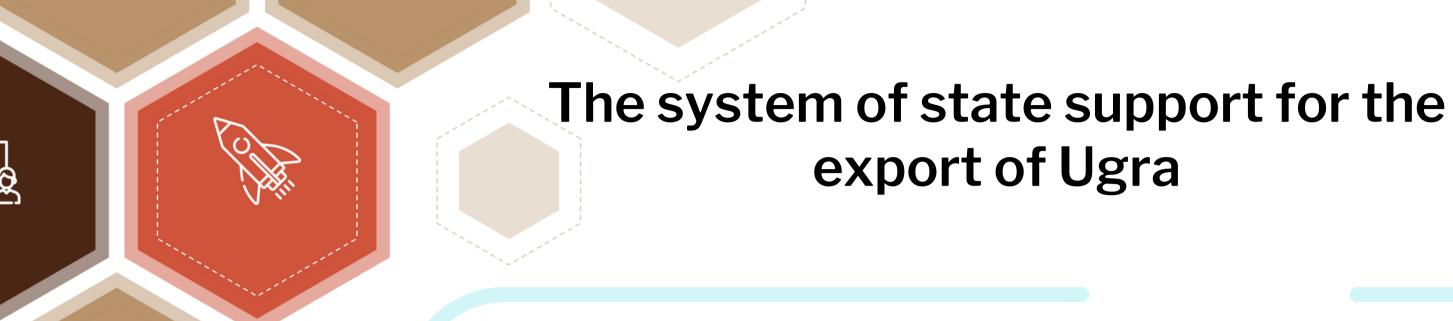


Growth of non-primary non-energy exports of Ugra - 30,6 %



Growth of the share of non-primary non-energy exports of Ugra in the export of the Russian Federation



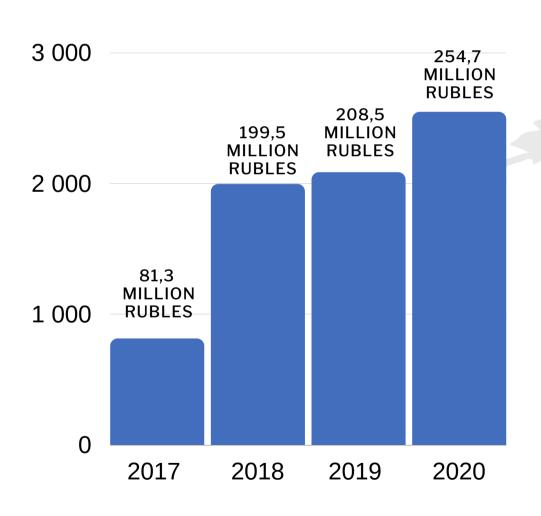


- CONSULTING SUPPORT
- FACILITATING THE START OF EXPORT ACTIVITIES
- EDUCATIONAL EVENTS
- INTERNATIONAL EXHIBITIONS AND BUSINESS MISSIONS
- PROMOTION OF A REGIONAL BRAND

### Efficiency indicator Ugra Entrepreneurship Support Fund "My Business"

# БизнесЮгры.рф

#### AMOUNT OF SUPPORTED EXPORTS



#### EXPORTED GOODS

Oilfield service equipment

Lumber

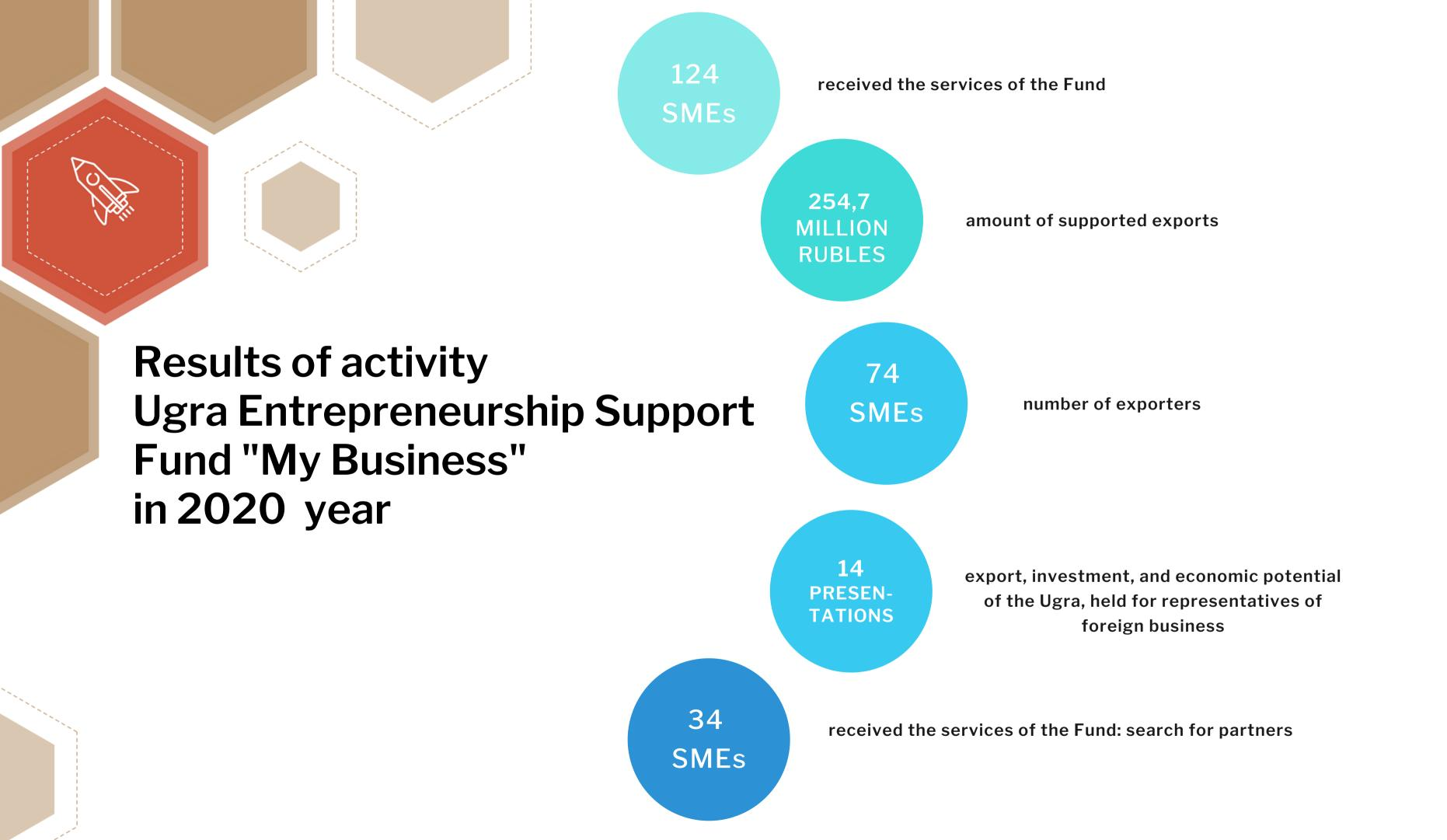
Digital foil blockers

Food products from wild plants

**Cosmetic products** 

COUNTRIES OF DELIVERY

- Uzbekistan
- Belarus
- Kazakhstan
- Bulgaria
- Croatia
- China
- Serbia
- UAE



## Winners of the annual regional competition "Exporter of the Year" by the end of 2020 year

### EXPORTER OF THE YEAR IN THE FIELD OF AGRO-INDUSTRIAL COMPLEX

LLC " NRKK" Santa-Maria" PE Vodopyanov V. B. LLC " Region-K"

#### INDUSTRIAL EXPORTER OF THE YEAR

PE Kikot A. Y.
LLC "LPC " Holz"
LLC "Ortiservice"

#### HIGH-TECH EXPORTER OF THE YEAR

PE Virshke A.E. LLC " Ecohit"

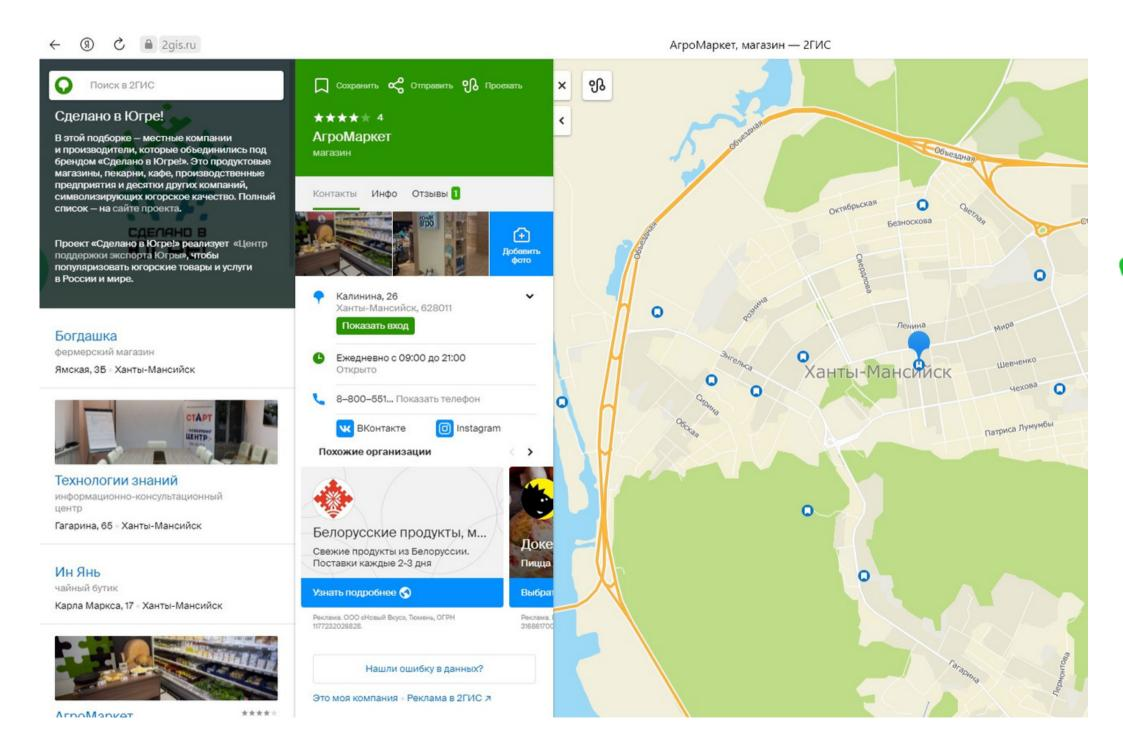
#### BREAKTHROUGH OF THE YEAR

LLC " Sphagnum" LLC " Bereginya"

#### EXPORTER OF THE YEAR IN THE SERVICE SECTOR

LLC " Mas-Service XM"

## Companies that have the trademark "Made in Ugra!" in the 2GIS





#### **Assistance in e-commerce**

