

ФОНД РАЗВИТИЯ ЮГРЫ | FONDUGRA.RU

# **PROGRESS REPORT 2019**

Development Foundation of the Khanty-Mansiysk Autonomous Okrug – Ugra





Production of laminated veneer lumber

#### LLC "EPIC 380"

2

Production of pumping units for hydraulic fracturing

- Commerce Ministry's list of industrial parks
- ✓ Federal funding received from the Ministry of Economic Development of Russia

191,45 billion RUR

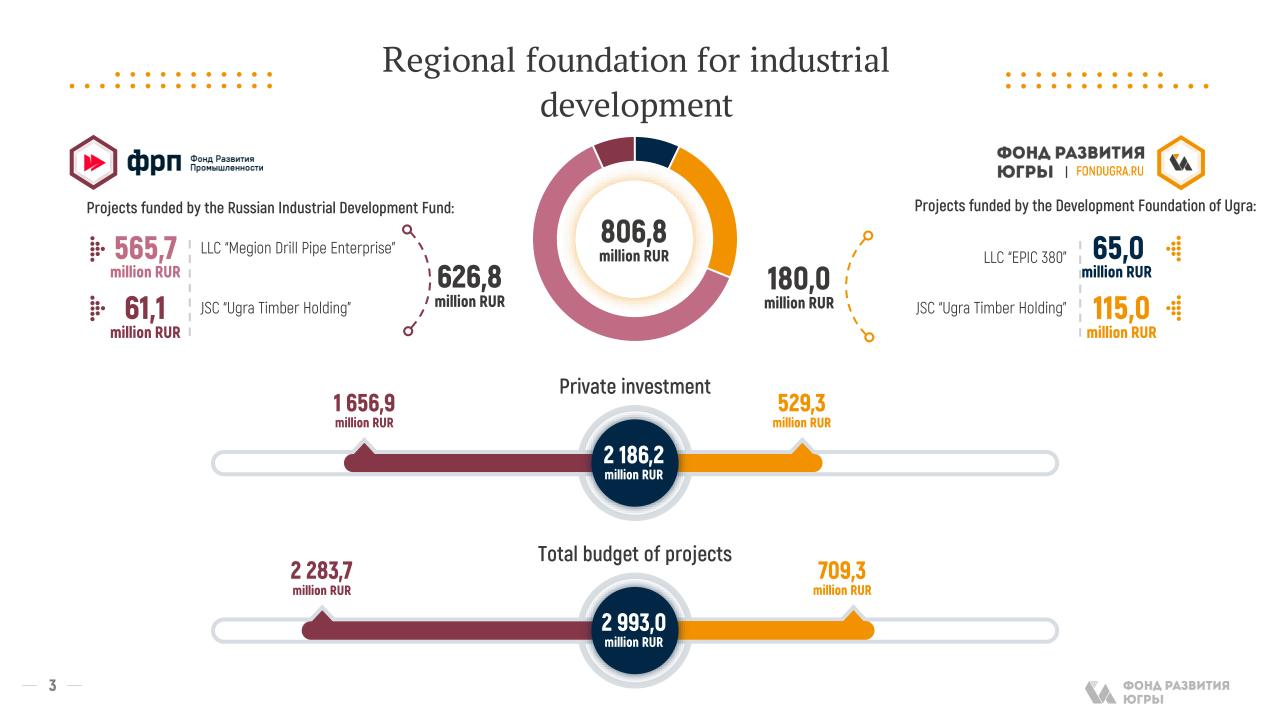
36

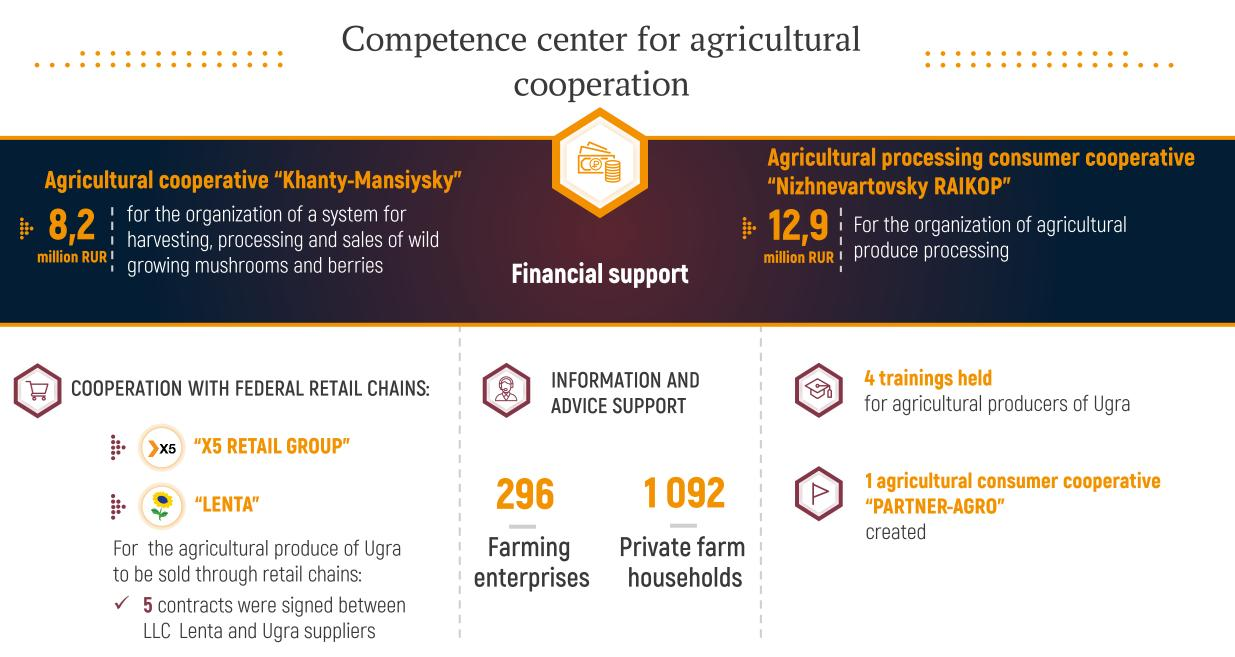
projects

124,57 billion RUR

total amount of investment

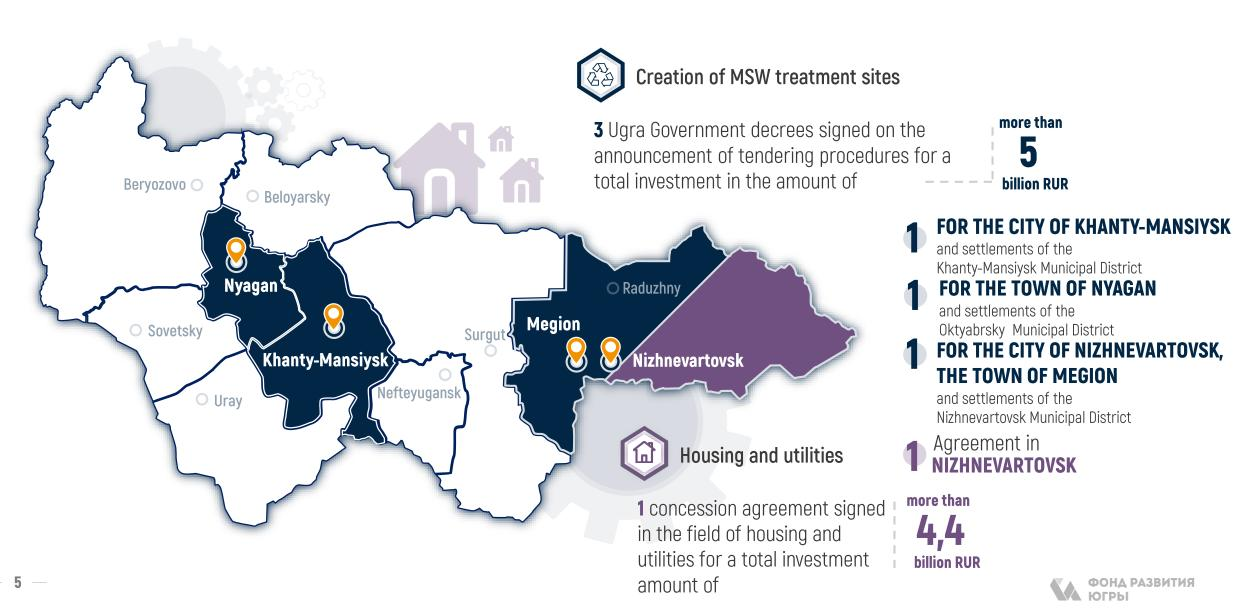
budgetary efficiency





• • • • • • • • • • • • • • • • • •

## **PPP** Competence center



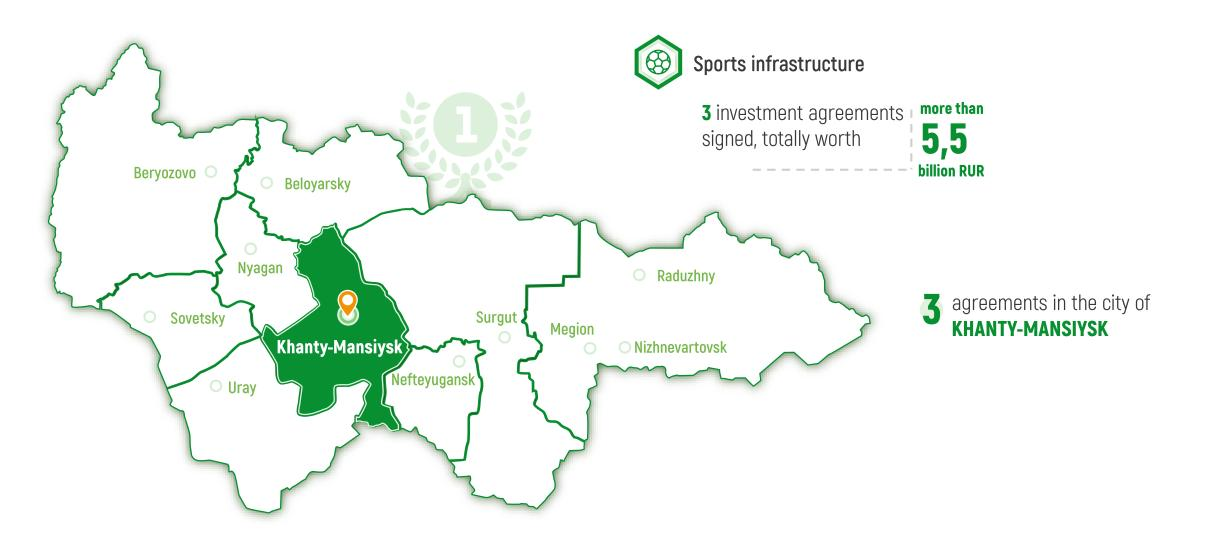
• • • • • • • • • • • • • • •

## PPP Competence center



ЮГРЫ

construction promotion Autonomous nonprofit organization "development"





- 7 -



**ORGANIZATIONS** 

РОССИЙСКИЙ ФОНД ПРЯМЫХ ИНВЕСТИЦИЙ **Russian Direct Investment Fund** 



National Association of Investment and Development Agencies



Belgian-Luxemburg Chamber of Commerce





**BUSINESS RUSSIA** 

Association of Industrial Parks of Russia



**CCI FRANCE RUSSIE** ФРАНКО-РОССИЙСКАЯ



8 —







Workshop "62 invest-hacks for investor relations"



Webinars "PPP project structuring"



Round tables "Support measures"



Round tables "An hour with the Development Foundation of Ugra"



"Creation of a comprehensive system for MSW treatment in the Khanty-Mansiysk Autonomous Okrug – Ugra"



"Implementation of healthcare PPP projects in the Khanty-Mansiysk Autonomous Okrug – Ugra"



"Structuring PPP projects in the field of transportation industry in the Khanty-Mansiysk Autonomous Okrug – Ugra"

# INFRA SUMMIT

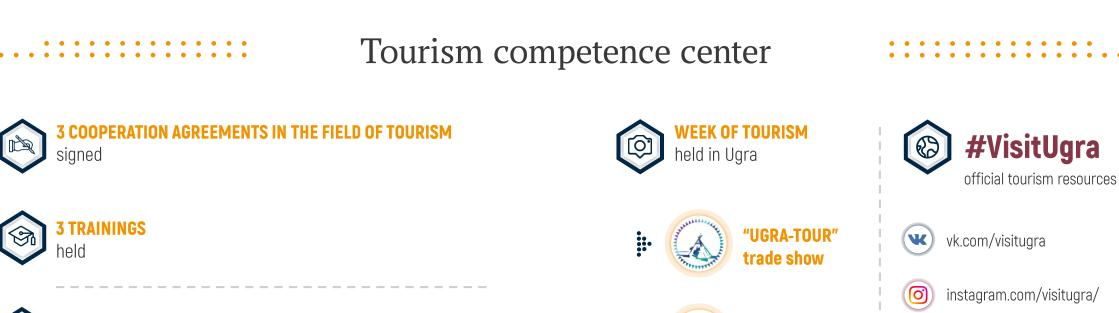
"Promising areas for PPP"



"Presentation of industrial and investment potential of the Khanty-Mansiysk Autonomous Okrug – Ugra"



"Urban infrastructure development"



(round table with Russian and international tour operators)







**«ICEMAN»** . MAN title partner f **START** 

facebook.com/visitugra

**TOURIST'S PORTRAIT** 8? (BIG DATA)

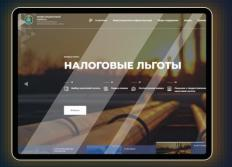






### Interactive resources





— 11 —

#### INVESTUGRA.RU

Investment portal of the Khanty-Mansiysk Autonomous Okrug – Ugra



**UPGRADE** (new version)



MAP.INVESTUGRA.RU

Investment map of the Khanty-Mansiysk Autonomous Okrug - Ugra



#### FONDUGRA.RU

DEVELOPMENT FOUNDATION OF THE KHANTY-MANSIYSK AUTONOMOUS OKRUG - UGRA



#### **FONDUGRA.RU, MAP-INDUSTRY**

FONDUGRA.RU/FPU/MAP-INDUSTRY/ INDUSTRY MAP OF THE KHANTY-MANSIYSK AUTONOMOUS OKRUG - UGRA

М ВИТНЕСКА АЛОВ	S #		
- eckul - azwotene ek			
		an anternational ar	
Tenner 1. And television from			
ВЫБЕРИТЕ МЕР	<b>У ПОД</b> ДЕРЖКИ		
mathemat			
	- Ster	- Car	- Tan
	CHEDREN IN LEDGARD	BOHRATHER LATING CARDINAL	OPOTIones and Tendevilles
	10807938*-L017908	C HURARDH	recents"
Maturitarian	an RDA compart, so we donne hi serve	and subscree	linne of 100 and 2 000 write pythini
Period and incompany	1954a	an RNA parpare assess from 2007	
Address and a		the prive	
have block realizing			
CETHERY			
Fighton a tapagaint			
Accession and contract	1.000	1000	10411
Attempte care and anemaly	-300.01	-302.0	-
Contact of the contac			
- Harden on the second	Enteredization) successions has excessionly greaterings.	TO PERSON AND A PE	ALTOTALE APROPRIATE AND A DESCRIPTION OF
D Appen conserve	Falscheidinen fähltlissenfals	(in hit is precised on the	ROOMETTER FO
REPORTORIAL REPORTS		Marca a fraction and an fraction	Change on Support 5 %

#### FONDUGRA.RU

FONDUGRA.RU/FPU/NAVIGATOR/ SUPPORT MEASURES NAVIGATOR FOR INVESTOR



	Report on achievement of performance indicators							
	Indicator		2017		2018		2019	
1. Amount of capital investment attracted, per capita, including foreign direct investment	RUR per	PLAN 513 556	ACTUAL 530 167	PLAN 523 282	ACTUAL 582 142	PLAN 587 281	ACTUAL 587 281	
<ol> <li>Amount of capital investment attracted, excluding public funds, per capita</li> <li>Number of jobs created including highly productive jobs</li> </ol>		499 153 75	514 041 97	516 517 100	570 324 676	575 430 300	575 430 302	
<ul><li>4. Number of new investment agreements</li></ul>	units	/0	5/					
(investment projects)	units	7	13	14	19	20	24	
<ol> <li>Share of completed investment agreements (investment projects) in the total number of investment agreements (projects)</li> </ol>		5	5	6	32,3	10	35,4	
<b>6.</b> Amount of investment attracted within the framework of PPP projects in the Khanty-Mansiysk Autonomous Okrug – Ugra	billion RUR	1	1	1,5	6,2	10	21,69	
7. Number of projects the Ugra Development Foundation implements jointly with other development institutions	units	1	1	2	2	3	3	
8. Amount of funds invested in the projects in which the Foundation participated during the reporting period	billion RUR	3	3,78	3,1	3,28	4	5,71	
<b>9.</b> Number of round table discussions, presentations, forums, exhibitions organized by the Foundation, number of activities (round table discussions, presentations, forums, exhibitions) in which the Foundation took part to promote the investment (industrial) potential of the Khanty-Mansiysk Autonomous Okrug – Ugra	units	4	11	12	15	15	16	
<b>10.</b> Budgetary efficiency for the region achieved through the implementation of projects	Million RUR	155	270,1	160	473	300	906,63	
11. Number of industrial parks in the Khanty-Mansiysk Autonomous Okrug – Ugra that passed the federal certification or received federal funding	units	-	-	1	0	2	2	
12. Number of agricultural cooperatives that received financial support	units	-	-	1	3	2	2	

# **THANK YOU FOR YOUR ATTENTION!**